Oracle® Banking Cash Management EOD Configuration Guide





Oracle Banking Cash Management EOD Configuration Guide, Release 14.7.4.0.0

G11396-01

Copyright © 2020, 2024, Oracle and/or its affiliates.

This software and related documentation are provided under a license agreement containing restrictions on use and disclosure and are protected by intellectual property laws. Except as expressly permitted in your license agreement or allowed by law, you may not use, copy, reproduce, translate, broadcast, modify, license, transmit, distribute, exhibit, perform, publish, or display any part, in any form, or by any means. Reverse engineering, disassembly, or decompilation of this software, unless required by law for interoperability, is prohibited.

The information contained herein is subject to change without notice and is not warranted to be error-free. If you find any errors, please report them to us in writing.

If this is software, software documentation, data (as defined in the Federal Acquisition Regulation), or related documentation that is delivered to the U.S. Government or anyone licensing it on behalf of the U.S. Government, then the following notice is applicable:

U.S. GOVERNMENT END USERS: Oracle programs (including any operating system, integrated software, any programs embedded, installed, or activated on delivered hardware, and modifications of such programs) and Oracle computer documentation or other Oracle data delivered to or accessed by U.S. Government end users are "commercial computer software," "commercial computer software documentation," or "limited rights data" pursuant to the applicable Federal Acquisition Regulation and agency-specific supplemental regulations. As such, the use, reproduction, duplication, release, display, disclosure, modification, preparation of derivative works, and/or adaptation of i) Oracle programs (including any operating system, integrated software, any programs embedded, installed, or activated on delivered hardware, and modifications of such programs), ii) Oracle computer documentation and/or iii) other Oracle data, is subject to the rights and limitations specified in the license contained in the applicable contract. The terms governing the U.S. Government's use of Oracle cloud services are defined by the applicable contract for such services. No other rights are granted to the U.S. Government.

This software or hardware is developed for general use in a variety of information management applications. It is not developed or intended for use in any inherently dangerous applications, including applications that may create a risk of personal injury. If you use this software or hardware in dangerous applications, then you shall be responsible to take all appropriate fail-safe, backup, redundancy, and other measures to ensure its safe use. Oracle Corporation and its affiliates disclaim any liability for any damages caused by use of this software or hardware in dangerous applications.

Oracle®, Java, MySQL, and NetSuite are registered trademarks of Oracle and/or its affiliates. Other names may be trademarks of their respective owners.

Intel and Intel Inside are trademarks or registered trademarks of Intel Corporation. All SPARC trademarks are used under license and are trademarks or registered trademarks of SPARC International, Inc. AMD, Epyc, and the AMD logo are trademarks or registered trademarks of Advanced Micro Devices. UNIX is a registered trademark of The Open Group.

This software or hardware and documentation may provide access to or information about content, products, and services from third parties. Oracle Corporation and its affiliates are not responsible for and expressly disclaim all warranties of any kind with respect to third-party content, products, and services unless otherwise set forth in an applicable agreement between you and Oracle. Oracle Corporation and its affiliates will not be responsible for any loss, costs, or damages incurred due to your access to or use of third-party content, products, or services, except as set forth in an applicable agreement between you and Oracle.

Contents

P	re	fa	CP
		ıa	しし

Purpose	iv
Audience	iv
Documentation Accessibility	iv
Diversity and Inclusion	iv
Related Resources	\
Conventions	V
Screenshot Disclaimer	V
Acronyms and Abbreviations	٧
Introduction	
EOD Configuration	
Oracle® Banking Cash Management Jobs	



Preface

- Purpose
- Audience
- Documentation Accessibility
- · Diversity and Inclusion
- Related Resources
- Conventions
- Screenshot Disclaimer
- Acronyms and Abbreviations

Purpose

This guide provides the information on the required set up to run the End of Day processes.

Audience

This guide is primarily intended for the following user/user roles:

Table 1 Audience

Role	Function
Implementation and IT Staff	Implementation and maintenance of the software

Documentation Accessibility

For information about Oracle's commitment to accessibility, visit the Oracle Accessibility Program website at http://www.oracle.com/pls/topic/lookup?ctx=acc&id=docacc.

Access to Oracle Support

Oracle customers that have purchased support have access to electronic support through My Oracle Support. For information, visit http://www.oracle.com/pls/topic/lookup?ctx=acc&id=info or visit http://www.oracle.com/pls/topic/lookup?ctx=acc&id=trs if you are hearing impaired.

Diversity and Inclusion

Oracle is fully committed to diversity and inclusion. Oracle respects and values having a diverse workforce that increases thought leadership and innovation. As part of our initiative to build a more inclusive culture that positively impacts our employees, customers, and partners, we are working to remove insensitive terms from our products and documentation. We are also



mindful of the necessity to maintain compatibility with our customers' existing technologies and the need to ensure continuity of service as Oracle's offerings and industry standards evolve. Because of these technical constraints, our effort to remove insensitive terms is ongoing and will take time and external cooperation.

Related Resources

The related documents are as follows:

- Oracle Banking Security Management System User Guide
- Oracle Banking Common Core User Guide
- Oracle Banking Getting Started User Guide
- Overview User Guide
- Customer and Accounts User Guide
- Charges User Guide
- Configuration User Guide
- Transactions User Guide

Conventions

The following text conventions are used in this document:

Convention	Meaning
boldface	Boldface type indicates graphical user interface elements associated with an action, or terms defined in text or the glossary.
italic	Italic type indicates book titles, emphasis, or placeholder variables for which you supply particular values.
monospace	Monospace type indicates commands within a paragraph, URLs, code in examples, text that appears on the screen, or text that you enter.

Screenshot Disclaimer

Personal information used in the interface or documents are dummy and does not exist in the real world. It is only for reference purposes.

Acronyms and Abbreviations

The list of acronyms and abbreviations that you are likely to find in the guide are as follows:

Table 2 Acronyms and Abbreviations

Abbreviation	Description
API	Application Programming Interface
EOD	End of Day



1

Introduction

Oracle® Banking Cash Management allows the user to execute several functions every day on a routine basis as part of the End of Day (EOD) process. These functions can be run at various stages of the EOD process.

The End of Day process is used to tie up all the operations for a financial day and prepare the system for the next day. The EOD process should be defined for a branch and executed separately for each branch. When the process is running, you could monitor it from **Invoke EOD** screen.

EOD uses Oracle Banking Microservice Architecture Orchestrator and Batch service for orchestrating all the jobs required to complete End of Day processing.



EOD Configuration

This topic describes the systematic instructions to configure EOD operations.

Specify **User ID** and **Password**, and login to **Home** screen.

The following functional activities need to be maintained in user's role to perform EOD operations:

CMC FA BRANCH EOD PROCESS



Refer the **Create User** section in **Oracle Banking Security Management System User Guide** for the detailed explanation.

1. Download the ObcmEod.json and ObscfcmEod.json files, and save in the local folder.

This is a standard batch process definition script that includes the list of batch tasks to be automatically executed in a sequence.

- **ObcmEod.json** Used for the standalone Oracle® Banking Cash Management application.
- ObscfcmEod.json Used for the co-deployed setup with Oracle Banking Supply Chain Finance.

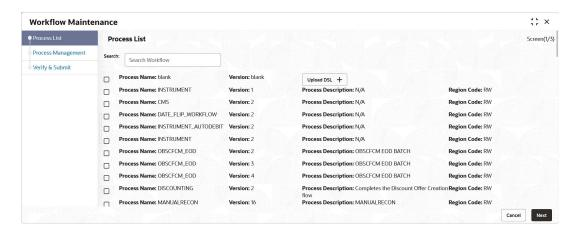
Business Process Maintenance:

The following steps needs to be performed to import, create or modify batch process definition.

2. On Home screen, under Tasks menu, click Business Process Maintenance.

The **Product List** screen displays.

Figure 2-1 Product List



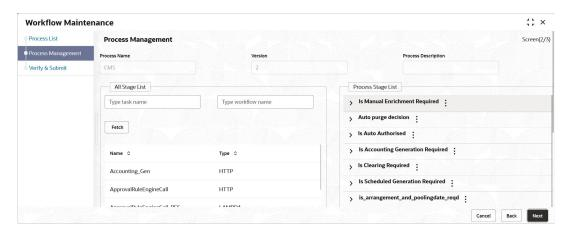
- Select the Process Name: blank checkbox.
- 4. Click **Upload DSL+** button to upload batch process definition.



- 5. Select the applicable JSON file from the local folder.
- 6. Click Next button.

The **Process Management** screen displays.

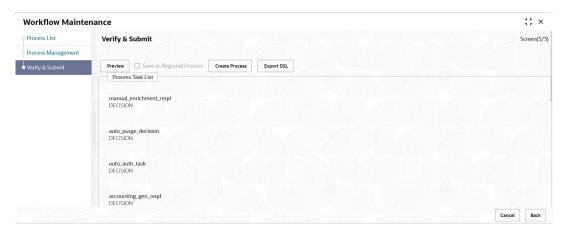
Figure 2-2 Process Management



7. Click Next button.

The Verify and Submit screen displays.


Figure 2-3 Verify and Submit



8. Click **Preview** and **Create Process** to register the batch.

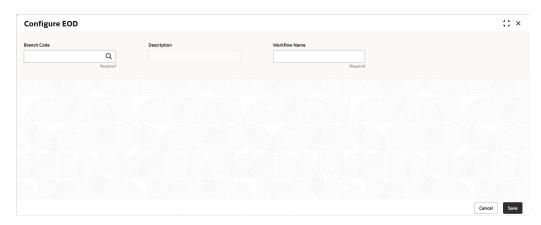
Configure EOD:

9. Perform the following steps to configure EOD for a branch.



a. On Core Maintenance menu, under Branch EOD, click Configure EOD.
 The Configure EOD screen displays.

Figure 2-4 Configure EOD



- **b.** In the **Branch Code** field, click the **Search** icon and select the branch code to configure the batch.
- c. In the **Workflow Name** field, specify the workflow name.



The value specified in **Workflow name** field must be exactly same as the **first name** attribute specified in batch process definition JSON file.

Sample Workflow Name:

```
{
"name": "OBSCFCM_EOD",
"version": 1,
"description": "OBSCFCM EOD BATCH",
"tasks": [
```

Invoke EOD:

10. Perform the following steps to run EOD for a branch.



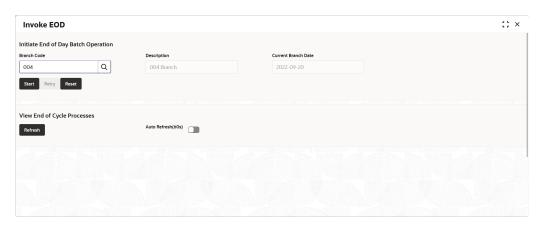
Refer the **Branch EOD** section in *Oracle Banking Common Core User Guide*.

- a. On **Home** screen, click **Core Maintenance**. Under **Core Maintenance** menu, click **Branch EOD**.
- b. Under Branch EOD, click Invoke EOD.

The **Invoke EOD** screen displays.



Figure 2-5 Invoke EOD



- c. In the **Branch Code**, click the **Search** icon and select the branch code to run EOD.
- d. Click **Start** button to run the EOD for the selected branch.
- e. Click **Refresh** button to view the current status of branch.



Oracle® Banking Cash Management Jobs

This topic describes about the various Batch Jobs performed in the Oracle® Banking Cash Management application.

Table 3-1 Oracle® Banking Cash Management Jobs

		1
Serial Number	Job Name	Description
1	Common_Core_Eod_flag	Fetch flag is used to decide whether the common core events needs to be executed or not.
2	Check Holidays*	This job is used to check whether the current day is a holiday.
3	Last Iteration Check*	This job is used to check whether the current day is a last day of holiday.
4	Set Updated Date Count*	This job is used to go to the next holiday if the current day is not the last day of holiday.
5	Outstanding Txn*	This job is used for acrual marking, that is, to fetch the latest interest amounts.
6	Modify Contract*	This job reprices the finance transactions.
7	Limit Structure Refresh*	If ELCM integration required flag is True, this job executes and synchronises the limit structure data with the external systems.
8	Invoice Limit Approval	This job performs the limit approval job when the Common Core Eod flag is N.
9	Stale Invoice	This job marks the invoices as stale based on the configured settings for each product.
10	Overdue Invoices	This job updates the invoices as Overdue.
11	Invoice Charges	This job calculates the charges for invoices. Invoices are grouped into different bunches, and all the applicable charges are applied for each bunch. Once the charges are applied, those are calculated immediately for online charges. In case of periodic charges, the charges are calculated when the charge calculation date matches the business date on which EOD has run. Accounting entries are posted for the calculated charges.

Table 3-1 (Cont.) Oracle® Banking Cash Management Jobs

Serial Number	Job Name	Description
12	PO Charges	This job calculates the charges for the purchase orders. Purchase orders are grouped into different bunches, and all the applicable charges are applied for each bunch. Once the charges are applied, those are calculated immediately for online charges. In case of periodic charges, the charges are calculated when the charge calculation date matches the business date on which EOD has run. Accounting entries posted for the calculated charges.
13	Cheque Charges	This job calculates and collect the periodic charges for cheque transactions. All the applicable charges are calculated for the transactions in the system, and charges entries are stored in tables for further processing.
14	Cash Charges	This job calculates and collect the periodic charges for cash transactions. All the applicable charges are calculated for the transactions in the system, and charges entries are stored in tables for further processing.
15	Withdrawal Charges	This job calculates and collect the periodiccharges for cash withdrawal transactions. All the applicable charges are calculated for the transactions in the system, and charges entries are stored in tables for further processing.
16	Charges Batch Processing	This job collects the calculated charges for transactions in system and does the calculation when the charge calculation date matches the business date on which EOD has run. Also, it does the account generation and posting of the calculated charges.
17	NPA*	This job identifies the outstanding loans and mark customer as NPA.
18	External_NPA*	If the external NPA is required, this job will get executed.
19	Product Expired*	This job checks and marks the product as expired if the effective till date has passed the business date.
20	Program Expired*	This job checks and marks the program as expired if the effective till date has passed the business date.
21	Limit Structure Expired*	This job checks and marks the limit structure as expired if the effective till date has passed the business date.
22	Relationship Expired	This job closes the relationship as per expiry date configured in the system.



Table 3-1 (Cont.) Oracle® Banking Cash Management Jobs

Serial Number	Job Name	Description
23	Netting Eligibility	This job creates the netting transactions which comprises of receivables and payables eligible for netting based on the structure parameters defined at global netting center and parent subsidiaries level. The receivables and payables would be filtered based on the netting parameters, and finally a netting amount and net receivable or payables due will get calculated per parent subsidiary.
24	Netting Acceptance	This job marks the netting transaction of parent subsidiaries for whom the Auto Approval flag is enabled as "accepted", only if the netting transaction is in "awaiting acceptance" state and the branch date is greater than or equal to settlement date.
25	Netting Settlement	This job updates the structures in which the transactions which are not in "awaiting acceptance" state and the settlement date is less than or equal to branch date. This batch creates the payin/payout transactions for sub-center and global netting centers. Also, the payin and payout gets recalculated based on the final acceptance/rejection status at invoice level. Post settlement, the payin-payout can be initiated on netting transactions (parent subsidiary level).
26	Alerts	This job identifies all the alerts that has to be sent in EOD, generates, and sends them.
27	Netting FX Rate Update	This job updates the FX rate for transactions that are in "awaiting_acceptance" or "accepted" state wherever the spot rate is applied, and recalculate the Total Amount in Netting currency, and derive the net payin and pay-out accordingly. The batch executes after date flip.

Note:

The job names marked with an asterisk (*) are applicable only if the Oracle® Banking Cash Management application is co-deployed with Oracle Banking Supply Chain Finance.



Index

E	
EOD Configuration, 2-1	<u> </u>
	Oracle® Banking Cash Management Jobs, 3-1
1	
Introduction, 1-1	